

Introduction


- Today we are going to make a story for your forced perspective photography.
- Let's watch the video and learn how to make a story.
- https://www.youtube.com/watch? v=-_nePjWXecQ
- Now please write down your story.
 Four parts of the story, who/where/what/finally.
- If you are done, please take your iPad and story and record together.

T'11 Go Forced Perspective Photography

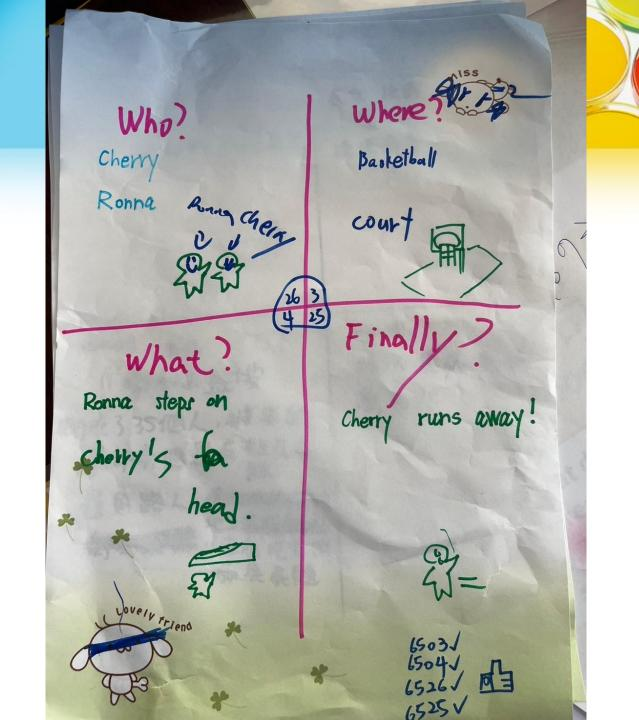
E-F-major Finally

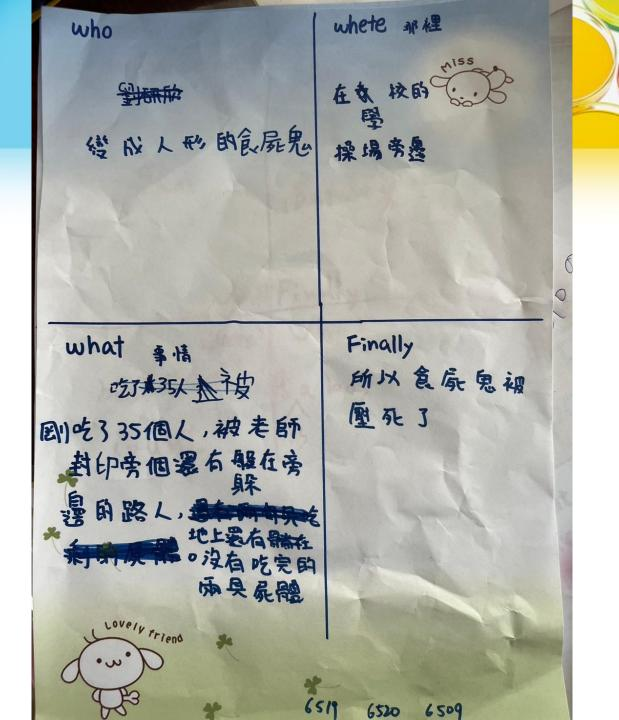
Who where what @

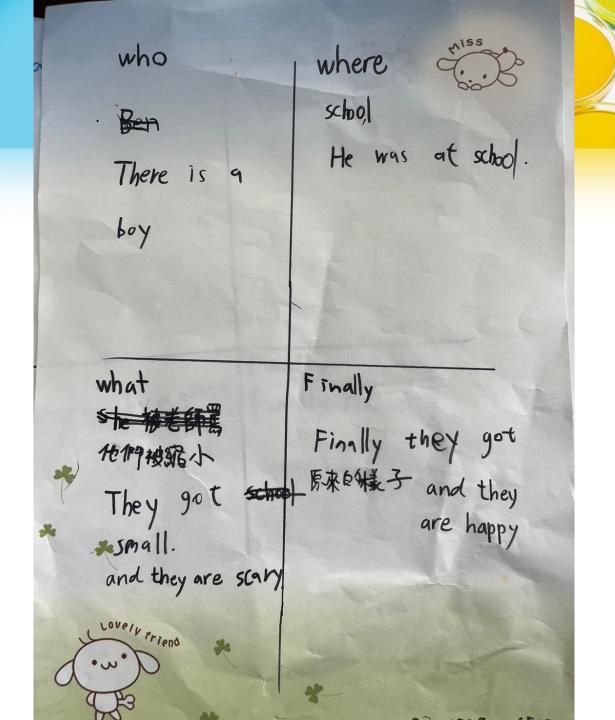


















Feedback

- The video is easy and clear for students to learn how to write a story.
- The students cannot write more "whats" in their story. It's not easy for them.
- The students like to use iPad to do all works, that's so special.